An Experimental Comparison of RDF Data Management Approaches in a SPARQL Benchmark Scenario

Michael Schmidt^{1*}, Thomas Hornung¹, Norbert Küchlin¹, Georg Lausen¹, and Christoph Pinkel²

¹ Freiburg University, Georges-Köhler-Allee 51, 79106 Freiburg, Germany {mschmidt|hornungt|kuechlin|lausen}@informatik.uni-freiburg.de

² MTC Infomedia OHG, Kaiserstr. 26, 66121 Saarbrücken, Germany c.pinkel@mtc-infomedia.de

Abstract. Efficient RDF data management is one of the cornerstones in realizing the Semantic Web vision. In the past, different RDF storage strategies have been proposed, ranging from simple triple stores to more advanced techniques like clustering or vertical partitioning on the predicates. We present an experimental comparison of existing storage strategies on top of the SP²Bench SPARQL performance benchmark suite and put the results into context by comparing them to a purely relational model of the benchmark scenario. We observe that (1) in terms of performance and scalability, a simple triple store built on top of a column-store DBMS is competitive to the vertically partitioned approach when choosing a physical (predicate, subject, object) sort order, (2) in our scenario with real-world queries, none of the approaches scales to documents containing tens of millions of RDF triples, and (3) none of the approaches can compete with a purely relational model. We conclude that future research is necessary to further bring forward RDF data management.

1 Introduction

The Resource Description Framework [1] (RDF) is a standard format for encoding machine-readable information in the Semantic Web. RDF databases are collections of so-called "triples of knowledge", where each triple is of the form (*subject,predicate,object*) and models the binary relation *predicate* between the *subject* and the *object*. For instance, the triple (*Journal1,issued,* "1940") might be used to encode that the entity *Journal1* has been *issued* in year 1940. By interpreting each triple as a graph edge from a *subject* to an *object* node with label *predicate*, RDF databases can be seen as labeled directed graphs.

To facilitate RDF data access, the W3C has standardized the SPARQL [2] query language, which bases upon a powerful graph pattern matching facility. Its

^{*} The work of this author was funded by DFG, grant GRK 806/2.

very basic construct are simple triple graph patterns, which, during query evaluation, are matched against components in the RDF graph. In addition, different SPARQL operators can be used to compose more advanced graph patterns.

An efficient RDF storage scheme should support fast evaluation of such graph patterns and scale to RDF databases comprising millions (or even billions) of triples, as they are commonly encountered in today's RDF application scenarios (e.g., [3,4]). The straightforward relational implementation, namely a single **Triples** relation with three columns *subject*, *predicate*, and *object* that holds all RDF triples, seems not very promising: The basic problem with this approach is that the evaluation of composed graph patterns typically requires a large amount of expensive self-joins on this (possibly large) table. For instance, the query "Return the year of publication of *Journal1 (1940)*" might be expressed in SQL as follows (for readability, we use shortened versions of the RDF URIs).

```
SELECT T3.object AS yr
FROM Triples T1 JOIN Triples T2 ON T1.subject=T2.subject
JOIN Triples T3 ON T1.subject=T3.subject
WHERE T1.predicate='type' AND T1.object='Journal' AND T2.predicate='title'
AND T2.object='Journal 1 (1940)' AND T3.predicate='issued'
```

(1)

The Triples table access T1 and the associated WHERE-conditions extract all *Journal* entities, T2 fixes the title, and T3 extracts the year of publication. We observe that even this rather simple query requires two *subject-subject* self-joins over the Triples table. Practical queries may involve much more self-joins.

To overcome this deficiency, other physical organization techniques for RDF have been proposed [5–11]. One notable idea is to cluster RDF data, i.e. to group entities that are similar in structure [9, 10] and store them in flattened tables that contain all the shared properties. While this may significantly reduce the amount of joins in queries, it works out only for well-structured data. However, one strength of RDF is that it offers excellent support for scenarios with poorly structured information, where clustering is not a feasible solution.

A conceptually simpler idea is to set up one table for each unique *predicate* in the data [5, 11], which can be seen as full *vertical partitioning* on the predicates. Each such predicate table consists of two columns (*subject, object*) and contains all *subject-object* pairs linked through the respective predicate. Data is then distributed across several smaller tables and, when the predicate is fixed, joins do not involve the whole set of triples. By physically sorting data on the *subject* column, *subject-subject* joins between two tables, a very frequent operation, can be realized in linear time (w.r.t. the size of the tables) by merging their subject columns [11]. In such a scenario, the query from above might be formulated as

SELECT DI.object AS yr	
FROM type TY JOIN title TI ON TY.subject=DT.subject	(2)
JOIN issued IS ON TY.subject=IS.subject	(2)
WHERE TY.object='bench:Journal' AND TI.object='Journal 1 (1940)'	

, where type, title, and issued denote the corresponding predicates tables. Predicate selection now is implicit by the choice of the predicate table (i.e., no longer encoded in the WHERE-clause) and, given that the *subject*-column is sorted, both joins might be efficiently implemented as linear merge joins. In the experiments in [11] on top of the Barton library data [12], vertical partitioning turns out to be clearly favorable to the triple table scheme and always competitive to clustering. Although the scenario is a reasonable choice that illustrates many advantages of vertical partitioning, several issues remain open. One point is that, in the partitioned scenario, efficient *subject-subject* merge joins on the predicate tables (which are possible whenever predicates are fixed) are a key to performance. However, when physically sorting table **Triples** by (*predicate, subject, object*), linear merge joins might also apply in a triple store.

A study of the Barton benchmark shows that one query (out of seven) requires no join on the triple (resp., predicate) table(s), and each two involve (a) a single *subject-subject* join, (b) two *subject-subject* joins, and (c) one *subject-subject* plus one *subject-object* join. Thus, none involves more than two joins. The simplicity of these join patterns to a certain degree contrasts with the Introduction of [11], where the authors state that "almost all interesting queries involve many self-joins" and motivate vertical partitioning using a five-way self-join query. We agree that real-world queries often involve complex join-patterns and see an urgent need for reevaluating the vertical approach in a more challenging scenario.

To this end, we present an experimental comparison of the triple and vertically partitioned scheme on top of the the SP²Bench SPARQL benchmark [13]. The SP²Bench queries implement meaningful requests in the DBLP scenario [14] and have been designed to test challenging situations that may arise in the context of SPARQL and Semantic Web data. In contrast to the Barton queries, they contain no aggregation, due to missing SPARQL language support. But except for this construct, they cover a much wider range of operator constellations, RDF data access paths, join patterns, and advanced features (e.g., OPTIONAL clauses, solution modifiers). The queries for the vertical and the triple store are obtained from a methodical SPARQL-to-SQL translation and reflect these characteristics.

To put our analysis into context, we consider two more scenarios. First, we test the *Sesame* SPARQL engine [15] as a representative SPARQL processor that relies on a native RDF store. Second, we translate the SP²Bench scenario into a purely relational scheme, thus comparing the current state-of-the-art in RDF data management against established relational database technologies.

Contributions. Among others, our experiments show that (1) when triple tables are physically sorted by (*predicate, subject, object*), efficient merge joins can be exploited (just like in the vertical scheme) and the triple table approach becomes more competitive, (2) for the challenging SP^2Bench queries neither the vertical nor the triple scheme shows a good overall performance, and (3) while both schemes typically outperform the *Sesame* SPARQL engine, the purely relational encoding is almost always at least one order of magnitude faster. We conclude that there is an urgent need for future research in this area.

Related Work. An experimental comparison of the triple table and a vertically partitioned scheme has been provided in [5]. Among others, the authors note the additional costs of predicate table unions in the vertical scenario, which will be discussed later in this paper. Nevertheless, the setting in [5] differs in several aspects, e.g. in the vertically partitioned scheme the RDF schema layer was stored in separate tables and physical sorting on the *subject*-column (to allow for *subject-subject* merge joins), a central topic in our analysis, was not tested.

We point the interested reader to the experimental comparison of the triple and vertical storage scheme in [16]. This work has been developed independently from us. It presents a reevaluation of the experiments from [11] and, in this line, identifies situations where vertical partitioning is an insufficient solution. Several findings there are similar to our results. While the latter experiments are carried out in the Barton scenario (like the original experiments in [11]), we go one step further, i.e. perform tests in a different scenario and put the results into context by comparing them to a purely relational scheme, as well as a SPARQL engine.

The Berlin SPARQL Benchmark [17] is settled in an e-commerce scenario and strictly use-case driven. In contrast, the language-specific SP²Bench suite used in this work covers a broader range of SPARQL/RDF constructs and, for this reason, is preferable for testing the generality of RDF storage schemes.

Structure. In the next section we summarize important characteristics of the SP²Bench SPARQL performance benchmark [13], to facilitate the interpretation of the benchmark results. In Section 3 we then sketch the tested storage schemes and the methodical query translation into these scenarios. Finally, Section 4 contains the in-depth discussion of our experiments and a conclusion. In the remainder, we assume the reader to be familiar with RDF [1] and SPARQL [2].

2 The SP²Bench Scenario

SP²Bench [13] is settled in the DBLP [14] bibliographic scenario. Central to the benchmark is a data generator for creating DBLP-like RDF documents, which mirror characteristics and relations found in the original DBLP data. It relies on natural function families to capture social-world aspects encountered in the DBLP data, e.g. the citation system is modeled by powerlaw distributions, while limited growth functions approximate the number of publications per year. Supplementary, the SP²Bench suite provides a set of meaningful SPARQL queries, covering a variety of SPARQL operator constellations and data access patterns.

According to DBLP, the SP²Bench generator creates nine distinct types of bibliographic entities, namely ARTICLE, JOURNAL, INPROCEEDINGS, PROCEED-INGS, BOOK, INCOLLECTION, PHDTHESIS, MASTERSTHESIS, and WWW documents, where each document is represented by a unique URI. In addition, there are persons that act as authors or editors. They are modeled by blank nodes.

Each document (resp., person) is described by a set of properties, such as *dc:title*, *dc:creator* (i.e., the author), or *swrc:isbn*. Outgoing citations are expressed through predicate *dcterms:references*, which points to a blank node of type *rdf:Bag* (a standard RDF container class) that links to the set of all document URIs referenced by the respective document. Attribute *dcterms:partOf* links inproceedings to the proceedings they appeared in; similarly, *swrc:journal* connects articles to journals. Several properties (e.g., *dc:creator*) are multi-valued.

The first part of Table 1 lists the number of document class instances of type INPROCEEDINGS, PROCEEDINGS, ARTICLE, JOURNAL, INCOLLECTION, and the

Table 1. Key characteristics of documents generated by the SP^2Bench generator

#triples	#Inpr.	$\# {\rm Proc.}$	#Art.	#Journ.	#Inc.	# Oth.	#auth./#dist.	#prop.	file size	year
10k	169	6	916	25	18	0	1.5k/0.9k	23 + 34	1.0MB	1955
50k	1.4k	37	4.0k	104	56	0	6.8k/4.1k	23 + 34	$5.1 \mathrm{MB}$	1967
250k	9.2k	213	17.1k	439	173	39	34.5k/20.0k	23 + 43	26MB	1979
1M	43.5k	903	56.9k	1.4k	442	551	151.0k/82.1k	23 + 44	$106 \mathrm{MB}$	1989
5M	255.2k	4.7k	207.8k	4.6k	1.4k	1.4k	898.0k/429.6k	23 + 52	533 MB	2001
25M	1.5M	24.4k	642.8k	11.7k	4.5k	2.4k	5.4M/2.1M	25 + 52	2.7 GB	2015

remaining types #Oth. (BOOK, WWW, PHD- and MASTERSTHESIS) for generated documents up to 25*M* RDF triples. ARTICLE and INPROCEEDINGS documents clearly dominate. The total number of authors (i.e., triples with predicate *dc:creator*) increases slightly super-linear to the total number of documents. This reflects the increasing average number of authors per paper in DBLP over time.

The table also lists the number #prop. of distinct properties. This value x+y splits into x "standard" attribute properties and y bag membership properties $rdf:_1, \ldots, rdf:_y$, where y depends on the maximum-sized reference list in the data. We observe that larger documents contain larger reference lists, and hence more distinct properties. As discussed later, this might complicate data processing in the vertically partitioned scenario. Finally, we list the physical size of the RDF file (in NTriples format) and the year up to which data was generated.

To support queries that access an author with fixed characteristics, the documents contain a special author, named after the mathematician Paul Erdös, who gets assigned 10 publications and 2 editor activities in-between 1940–1996. As an example, Q8 (Appendix A) extracts all persons with *Erdös Number* 1 or 2.³

3 The Benchmark Scenarios

We now describe the four benchmark scenarios in detail. The first system under consideration is (1) the Sesame [15] SPARQL engine. Sesame constitutes a query engine that, like the other three scenarios, relies on a physical DB backend. It is among the fastest SPARQL engines that have been tested in the context of the SP²Bench benchmark (cf. [13]) and has been chosen as a representative for the class of SPARQL engines. The remaining scenarios are (2) the triple table approach, (3) the vertically partitioned approach as described in [11], and (4) a purely relational DBLP model. They are all implemented on top of a relational DBMS. Accordingly, a translation of the SP²Bench SPARQL queries into SQL is required. We will sketch the detailed settings and our methodical query translation approaches for scenarios (2)-(4) in the remainder of this section. The resulting SQL queries are available online⁴; still, to be self-contained we will summarize their key characteristics when discussing the results in Section 4.

³ See http://www.oakland.edu/enp/.

⁴ http://dbis.informatik.uni-freiburg.de/index.php?project=SP2B/translations.html

According to [11], to reach best performance all relational schemes should be implemented on top of a column-store DBMS, which stores data physically by column rather than row (see [11] for the advantages of column-oriented systems in the RDF scenario). The C-Store research prototype [18] used in [11] misses several SQL features that are essential for the SP²Bench queries (e.g. left joins), so we fall back on the *MonetDB* [19] column-store, a complete, industrial-strength relational DBMS. We note that MonetDB differs from C-Store in several aspects. First, data processing in MonetDB is memory-based while it is disk-based in C-Store. Moreover, C-Store exhibits a carefully optimized merge-join implementation (on top of run-length encoded data) and makes heavy use of this operation. Although we observe that MonetDB uses merge joins less frequently (cf. Section 4), the system is known for its performance and has recently been shown to be competitive to C-Store in the Barton Library RDF scenario [16].

3.1 The Triple Table Storage Scheme

In the triple table scheme a single table Triples(subject, predicate, object) holds all RDF triples. Methodical translations of SPARQL into this scheme have been proposed in [20–22]. The idea is to evaluate triple patterns separately against table Triples, then combining them according to the SPARQL operators in the query. Typically, SPARQL operator AND is expressed by a relational join, UNION by a SQL union, FILTER clauses result in WHERE-conditions, and OPTIONAL is modeled by a left outer join. For instance, SPARQL query Q1 (Appendix A) translates into query (1) from the Introduction (prefixes and data types are omitted). Observe that Q1 connects three patterns through two AND operators (denoted as "."), resulting in two SQL joins. The patterns are connected through variable ?journal in subject position, so both are subject-subject joins. We emphasize that, although queries were translated manually, the scheme is very close to the approaches used by SPARQL engines that build on the relational model.

Dictionary Encoding. URIs and Literals tend to be long strings; they might blow up relational tables and make joins expensive. Therefore, we store integer keys instead of the string value, while keeping the key-value mapping in a Dictionary(ID, val) table (cf. [15, 23, 24, 11]). Note that dictionary encoding implies additional joins with the Dictionary table in the translated queries.

Implementation. We sort data physically by (*predicate, subject, object*) rather than (*subject, predicate, object*). While this contrasts with the experiments in [11], we will show that this sort order makes the triple approach more competitive, because fast linear merge joins across property tables in the vertical scenario can now be realized by corresponding merge joins in the triple scenario.

We note that indexing in *MonetDB* differs from conventional DBMS; it interprets INDEX statements as advices, feeling free to ignore them and create its own indices.⁵ Though, we issue a secondary BTree index for all remaining permutations of the *subject*, *predicate*, and *object* columns. The **Dictionary** table is physically sorted by *ID* and we request a secondary index on column *val*.

⁵ See http://monetdb.cwi.nl/projects/monetdb/SQL/Documentation/Indexes.html.

3.2 The Vertically Partitioned Storage Scheme

The vertically partitioned relational store maintains one two-column table with schema (*subject*, *object*) for each unique predicate in the data. The query translation for the vertical scenario is similar to the triple table translation. The translation of SPARQL query Q1 into this scenario is exemplarily shown in the Introduction, query (2). Here, data is extracted from the predicate tables, so predicate value restrictions in the WHERE-clause are no longer necessary.

One major problem in the vertical scheme arises when predicates in queries are not fixed (i.e., when SPARQL variables occur in predicate position). Then, information cannot be extracted from a single predicate table, but queries must compute the union over *all* these tables. As discussed in Section 2 (Table 1), in our scenario the number of distinct properties (and hence, predicate tables) increases with document size. Consequently, such queries require more unions on large documents. This illustrates a basic drawback of the vertical approach: Query translation depends on the structure of the data and, what is even more urgent, queries may require a large number of unions over the predicate tables.

Implementation. We sort the predicate tables physically on (*subject, object*) and issue an additional secondary BTree index on columns (*object, subject*). Dictionary encoding is implemented analogously to the triple scheme.

3.3 The Purely Relational Scheme

We started from scratch and developed an Entity Relationship Model (ERM) of DBLP. Using ERM translation techniques, we end up with the following tables, where primary keys are underlined and foreign keys are marked by prefix " fk_{-} ".

- Document(<u>ID</u>, address, booktitle, isbn,..., stringid, title, volume)
- Document_homepage(fk_document,homepage)
- Document_seeAlso(*fk_document,seeAlso*)
- Venue(<u>ID</u>,fk_document,fk_venue_type)
- Publication(<u>ID</u>, chapter, fk_document, fk_publication_type, fk_venue, pages)
- Publication_cdrom(*fk_publication,<u>cdrom</u>*)
- Abstract(*fk_publication*,*txt*)
- PublicationType(<u>ID</u>,name) and VenueType(<u>ID</u>,name)
- Person(<u>ID</u>, name, stringid)
- Author(fk_person,fk_publication) and Editor(fk_document,fk_person)
- Reference(*fk_from,fk_to*)

The scheme distinguishes between venues (i.e., JOURNAL and PROCEEDINGS) and publications (such as ARTICLE, INPROCEEDINGS, or BOOK). The dictionary tables PublicationType and VenueType contain integer *ID*s for the respective venue and publication classes. Table Document constitutes a base table for both document types, containing properties that are common to both venues and publications. Supplementary, Venue and Publication store the properties that are specific for the respective type. For instance, if a new BOOK document is inserted, its base properties are stored in table Document, while publication-type specific properties (e.g., *chapter*) are stored in table Publication. The entries are linked through foreign key Publication.*fk_document*; the type (in this case BOOK) is fixed by linking Publication.*fk_publication_type* to the BOOK ID in PublicationType. Properties *foaf:homepage*, *rdf:seeAlso*, and *bench:cdrom* are multi-valued in the SP²Bench scenario, so they are stored in the separate tables Document_homepage, Document_seeAlso, and Publication_cdrom. We use a distinguished Abstract table for the larger-than-average abstract strings.

Finally, there is one table **Person** that stores person information, two tables **Author** and **Editor** that store the author and editor activity of persons, and a table **Reference** that contains all references between documents.

Implementation. The scheme was implemented in *MonetDB* exactly as described above, using the specified PRIMARY and FOREIGN KEY constraints, without additional indices. In the sense of a relational schema we omit prefix definitions (such as "rdf:", "dc:"). The data was translated using a conversion script.

4 Experimental Results

Setting. The experiments were carried out on a Desktop PC running ubuntu v7.10 gutsy Linux, with Intel Core2 Duo E6400 2.13GHz CPU and 3GB DDR2 667 MHz nonECC physical memory. We used a 250GB Hitachi P7K500 SATA-II hard drive with 8MB Cache. The relational schemes were executed with *MonetDB* mserver v5.5.0, using the (more efficient) algebra frontend (flag "-G").

As discussed in Section 3, we tested (1) the Sesame v2.0 engine SP (coupled with its native storage layer, providing all possible combinations of indices) and three MonetDB scenarios, namely (2) the triple store TR, (3) the vertically partitioned store VP, and (4) the purely relational scheme RS. We report on user (usr), system (sys), and elapsed time (total). While usr and sys were extracted from the /proc file system, elapsed time was measured through a timer. MonetDB follows a client-server architecture and we provide the sum of the usr and sys times of the client and server processes. Note that the experiments were run on a DuoCore CPU, where the linux kernel sums up usr and sys of the individual processor units, so usr+sys might be greater than total.

For all scenarios we carried out three runs over all queries on documents of 10k, 50k, 250k, 1M, 5M, and 25M triples, setting a 30 minutes timeout and 2GB memory limit (using *ulimit*) per query. As our primary interest is the basic performance of the approaches (rather than caching or learning strategies), we performed *cold* runs, i.e. destroyed the database in-between each two consecutive runs and always restarted it before evaluating a query. We provide average times and omit the deviation from the average (which was always negligible).

Discussion of the Benchmark Results. All results were verified by comparing the outcome of the engines among each other (where possible). Table 2 summarizes the query result sizes and the physical DB sizes for each scenario on all documents. The VP scheme requires less disk space than TR for large documents, since predicates are not explicitly stored for each triple. For *Sesame*, in-

Table 2. Query result sizes on documents up to 25M triples and physical DB size

						~	lts for i							0		size (/
	Q1	Q2	Q3a	Q3b	Q3c	Q4	Q5a/b	Q6	Q7	Q8	Q9	Q10	Q11	SP	TR	VP	RS
10k	1	147	846	9	0	23.2k	155	229	0	184	4	166	10	3	3	6	4
50k	1	965	3.6k	25	0	104.7k	1.1k	1.8k	2	264	4	307	10	14	5	8	5
250k	1	6.2k	15.9k	127	0	542.8k	6.9k	12.1k	62	332	4	452	10	69	18	20	13
1M	1	32.8k	52.7k	379	0	2.6M	35.2k	62.8k	292	400	4	572	10	277	63	58	42
5M	1	248.7k	192.4k	1.3k	0	$18.4 \mathrm{M}$	210.7k	417.6k	1.2k	493	4	656	10	1376	404	271	195
25M	1	1.9M	594.9k	4.1k	0	n/a	696.7k	1.9M	5.1k	493	4	656	10	6928	2395	1168	913

dices occupy more than half of the required space. In *RS* there is no redundancy, no dictionary encoding, and no prefixes are stored, so least space is required.

The query execution times are shown in Figures 1, 2, and 3 (the y-axes are always in log scale). Please note that the individual plots scale differently.

Q1. Return the year of publication of "Journal 1 (1940)".

This simple query returns exactly one result on all documents. The TR and VP translations are shown in the Introduction. The RS query joins tables Venue, Document, and VenueType on the connecting foreign keys and then filters for VenueType.name="Journal" and Document.title="Journal 1 (1940)".

We observe that both the TR and VP scenario scale well for documents up to 5M triples, but total time explodes for 25M triples. The gap between total and usr+sys for 25M indicates that much time is spent in waiting for data being read from or written to disk, which is caused by query execution plans (QEPs) that involve expensive fetch joins, instead of efficient *subject-subject* merge joins. We claim that using merge joins would be more efficient here. Due to this deficiency, both *Sesame* and the *RS* scenario outperform the *TR* and *VP* schemes.

Q2. Extract all inproceedings with properties *dc:creator*, *bench:booktitle*, *dc:title*, *swrc:pages*, *dcterms:partOf*, *rdfs:seeAlso*, *foaf:homepage*, *dcterms:issued*, and optionally *bench:abstract*, including these properties.

Q2 implements a star-join-like graph pattern. Result size grows with document size (cf. Table 2) and the solution modifier ORDER BY forces result ordering. The nine outer SPARQL triple patterns translate into nine predicate (triple) table accesses in the VP(TR) scenario, connected through eight *subject-subject* joins, due to variable *?inproc*. The OPTIONAL clause causes an additional left outer join. The RS query gathers all relevant information from tables Document, Publication, PublicationType, Author, Person, Document_seeAlso, Venue, and Document_homepage, and also contains a left outer join with table Abstract.

Like for Q1, the *subject-subject* joins should be realized by merge joins in the TR and VP scenario, but MonetDB chooses QEPs that mostly use fetch joins, involving merge joins only in few cases. These fetch joins consume the major part of execution time. Lastly, none of both schemes succeeds for the 25M triples document. Sesame is about one order of magnitudes slower. The RS scheme requires less joins and is significantly faster than the other approaches.

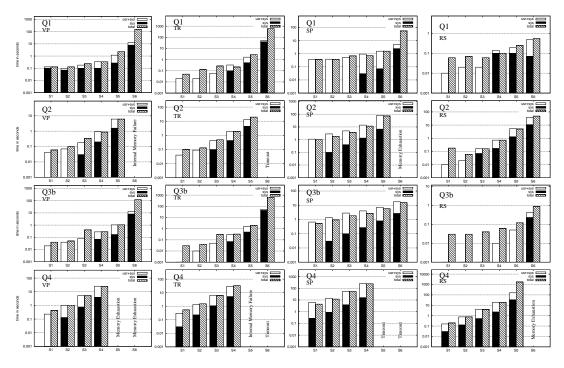


Fig. 1. Results on S1=10k, S2=50k, S3=250k, S4=1M, S5=5M, and S6=25M triples

Q3abc. Select all articles with property (a) *swrc:pages*, (b) *swrc:month*, or (c) *swrc:isbn*.

We restrict on a discussion of Q3b, as the results for Q3a and Q3c are similar. As explained in [13], the FILTER in Q3b selects about 0.65% of all articles. The TRtranslation contains a *subject-subject* join on table **Triples** and a WHERE valuerestrictions for predicate *swrc:month*. Although variable *?property* occurs in *predicate* position, we chose a VP translation that does not compute the union of all predicate tables, but operates directly on the table for predicate *swrc:month*, which is implicitly fixed by the FILTER. The *RS* translation is straightforward.

The VP approach is a little faster than TR, because it operates on top of the *swrc:month* predicate table, instead of the full triples table. The query contains only one *subject-subject* join, and we observe that the VP and TR approaches explode for the 25M document, again due to expensive fetch joins (cf. Q1, Q2). Sesame is competitive and scales even better, while RS shows best performance.

Q4. Select all distinct pairs of article author names for authors that have published in the same journal.

Q4 contains a long graph chain, i.e. variables ?name1 and ?name2 are linked through the articles that different authors have published in the same journal.

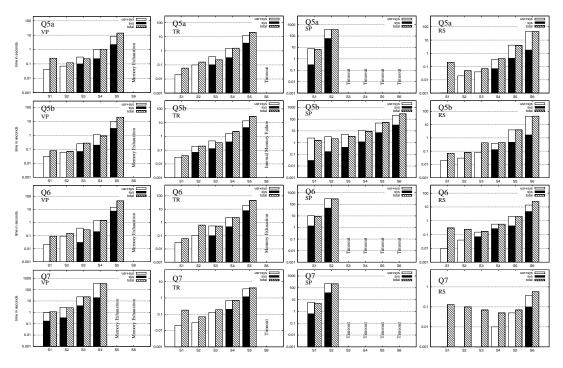


Fig. 2. Results on S1=10k, S2=50k, S3=250k, S4=1M, S5=5M, and S6=25M triples

When translated into TR and VP, the chain is mapped to a series of *subject-subject*, *subject-object*, and *object-object* joins. The RS query gathers all articles and their authors from the relevant tables twice and joins them on Venue.ID.

As apparent from Table 2, the query computes very large results. Due to the *subject-object* and *object-object* joins, the TR and VP scenarios have to compute many expensive (non-merge) joins, which makes the approaches scale poorly. *Sesame* is one order of magnitude slower. In contrast, RS involves simpler joins (e.g., efficient joins on foreign keys) and shows the best performance.

Q5ab. Return the names of all persons that occur as author of at least one inproceeding and at least one article.

Q5a joins authors implicitly on author names (through the FILTER condition), while Q5b explicitly joins on variable ?person. Although in general not equivalent, the one-to-one mapping between authors and their names in SP²Bench implies equivalence of Q5a and Q5b. All translations share these join characteristics, i.e. all translations of Q5a model the join by an equality condition in the SQL WHERE-clause, whereas translations of Q5b contain an explicit SQL JOIN.

Sesame scales bad for Q5a, probably due to the implicit join (it performs much better for Q5b). In the SQL scenarios there are no big differences between implicit and explicit joins; such situations are resolved by relational optimizers.

Q6. Return, for each year, the set of all publications authored by persons that have not published in years before.

Q6 implements closed world negation (CWN), expressed through a combination of operators OPTIONAL, FILTER, and BOUND. The block outside the OPTIONAL computes *all* publications and the inner one constitutes earlier publications from authors that appear outside. The outer FILTER then retains all publications for which *?author2* is unbound, i.e. those from newcomers. In the *TR* and *VP* translation, a left outer join is used to connect the outer to the inner part. The *RS* query extracts, for each year, all publications and their authors, and uses a SQL NOT EXISTS clause to filter away authors without prior publications.

One problem in the TR and VP queries is the left join on top of a less-than comparison, which complicates the search for an efficient QEP. In addition, both queries contain each two *subject-object* joins on the left and on the right side of the left outer join. Ultimately, both scale poorly. Also *Sesame* scales very bad. In contrast, the purely relational encoding is elegant and much more efficient.

Q7. Return the titles of all papers that have been cited at least once, but not by any paper that has not been cited itself.

This query implements a double-CWN scenario. Due to the nested OPTIONAL clauses, the TR and VP translations involve two nested left outer joins with joinintensive subexpressions. The VP translation is complicated by three unions of all predicate tables, caused by the SPARQL variables ?member2, ?member3, and ?member4 in predicate position. When encoding them at the bottom of the evaluator tree, the whole query builds upon these unions and the benefit of sorted and indexed predicate tables gets lost. We tested different versions of the query and decided for the most performant (out of the tested variants), where we pulled off the outermost union, thus computing the union of subexpressions rather than individual tables. The RS query uses two nested SQL NOT IN-clauses to express double negation. We could have used nested NOT EXISTS-clauses instead (cf. Q6), but decided to vary, to test the impact of both operators.

Due to the unbound predicates, the VP approach has severe problems in evaluating this query and behaves worse than the TR scheme. This illustrates the disadvantages of the vertical approach in scenarios where unbound predicates occur. Sesame also behaves very bad, while the nested NOT IN-clause in RS, a common construct in relational queries, constitutes the only practical solution.

Q8. Compute authors that have published with Paul Erdoes or with an author that has published with Paul Erdoes.

Q8 contains a SPARQL UNION operator, so all translations contain a SQL union. The TR and VP versions of this query are straightforward. The RS translation separately retrieves persons that have published with Paul Erdoes and persons that have published with one of its coauthors (each from the Author and the Person table), and afterwards computes the union of both person sets.

Again, the TR scenario turns out to be competitive to VP, but both schemes fail to find an efficient QEP for large documents, due to the *subject-object* and *object-object* joins and the additional non-equality WHERE-condition over the

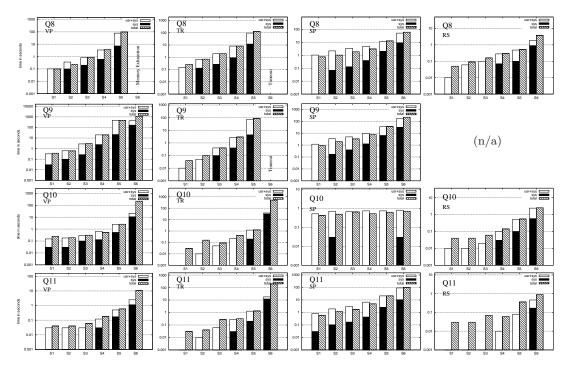


Fig. 3. Results on S1=10k, S2=50k, S3=250k, S4=1M, S5=5M, and S6=25M triples

subject and *object* columns. The *Sesame* engine scales surprisingly well for this query, but is still one order of magnitude slower than the relational scheme.

Q9. Return incoming and outgoing properties of persons.

Both parts of the union in Q9 contain a fully unbound triple pattern, which selects all RDF database triples. The TR translation is straightforward. Concerning the unbound ?predicate variable, we again pulled off the union of the predicate tables in the VP scenario, thus computing the same query separately for each predicate table and building the union of the results afterwards. As discussed in Q7, this was more efficient than the union at the bottom of the operator tree. The result size is always 4 (the first part constitutes properties dc:creator and swrc:editor, and the second one rdf:type and foaf:name). A meaningful RS translation of this query, which accesses schema information, is not possible: In RS, the properties are encoded as (fixed) table attributes names.⁶

Although a little bit slower than the TR approach for small documents, VP succeeds in evaluating the 25*M* triple document. Though, both approaches seem to have problems with the unbound triple pattern and scale poorly. *Sesame*'s native store offers better support, but is still far from being performant.

⁶ A lookup query for fixed values in the DBMS system catalog is not very interesting.

Q10. Return all subjects that stand in any direct relation with Paul Erdoes. In our scenario the query can be reformulated as "Return publications and venues in which Paul Erdoes is involved as author or editor, respectively".

Q10 implements an *object* bound-only RDF access path. The TR and RS translations are standard. Due to the unbound variable *?predicate*, the VP query involves a union of the predicate tables. As for Q9, the implementation of this union on top of the operator tree turned out to be the most performant solution.

Recalling that "Paul Erdoes" is active between 1940 and 1996, the result size has an upper bound (cf. Table 2 for the 5M and 25M documents). VP and TR show very similar behavior. As illustrated by the results of *Sesame*, this query can be realized in constant time (with an appropriate index). The index selection strategy of MonetDB in TR and VP is clearly suboptimal. RS scales much better, but (in contrast to *Sesame*) still depends on the document size.

Q11. Return (up to) 10 electronic edition URLs starting from the 51^{st} publication, in lexicographical order.

Q11 focuses on the combination of solution modifiers ORDER BY, LIMIT, and OFFSET, which arguably remains the key challenge in all three translations.

The VP query operates solely on the predicate table for rdfs:seeAlso and, consequently, is a little faster than TR. Sesame scales superlinearly and is slower than both. Once more, RS dominates in terms of performance and scalability.

Conclusion. Our results bring many interesting findings. First, the MonetDB optimizer often produced suboptimal QEPs in the VP and TR scenario (e.g., for Q1, Q2, and Q3b not all *subject-subject* join patterns were realized by merge joins). This shows that relational optimizers may have problems to cope with the specific challenges that arise in the context of RDF. Developers should be aware of this when implementing RDF schemes on top of relational systems.

Using the SP²Bench queries we have identified limitations of the vertical approach. We observe performance bottlenecks in complex scenarios with unbound predicates (e.g., Q7), for challenging operator constellations (e.g., CWN-queries Q6, Q7), and identified queries with many non-subject-subject joins as a serious weakness of the VP scheme. While the latter weakness has been noted before in [11], our experiments reveal the whole extent of this problem. The materialization of path expressions might improve the performance of such queries [11], but comes with additional costs (e.g., disk space), and is not a general solution.

Another finding is that a triple store with physical (*predicate,subject,object*) sort order is more competitive to the vertical scheme, and might even outperform it for queries (e.g., Q7) with unbound predicates (cf. [16]). This relativizes the results from [11], where the triple store was implemented with (*subject, predicate, object*) sort order and only tested in combination with a row-store DBMS.

Finally, none of the tested RDF schemes was competitive to a comparable purely relational encoding. Although relational schemata are domain-specific and, in this regard, optimized for the underlying scenario, we observed a gap of at least one order of magnitude for almost all queries already on small documents, typically increasing with document size. We therefore are convinced that there is still room for optimization in RDF storage schemes, to reduce the gap between RDF and relational data processing and bring forward the Semantic Web vision.

Acknowledgment. The authors thank the MonetDB team for its support in setting up MonetDB and interesting discussions on RDF storage technologies.

References

- 1. W3C: Resource Description Framework (RDF). http://www.w3.org/RDF/.
- 2. W3C: SPARQL Query Language. http://www.w3.org/TR/rdf-sparql-query/.
- Bizer, C., Cyganiak, R.: D2R Server Publishing the DBLP Bibliography Database. (2007) http://www4.wiwiss.fu-berlin.de/dblp/.
- 4. Tauberer, J.: U.S. Census RDF Data. http://www.rdfabout.com/demo/census/.
- Alexaki, S., Christophides, V., Karvounarakis, G., Plexousakis, D.: On Storing Voluminous RDF Descriptions: The case of Web Portal Catalogs. In: WebDB. (2001)
- Broekstra, J., Kampman, A., van Harmelen, F.: Sesame: A Generic Architecture for Storing and Querying RDF and RDF Schema. In: ISWC. (2002) 54–68
- Bonstrom, V., Hinze, A., Schweppe, H.: Storing RDF as a Graph. In: Web Congress. (2003) 27–36
- Theoharis, Y., Christophides, V., Karvounarakis, G.: Benchmarking RDF Representations of RDF/S Stores. In: ISWC. (2005) 685–701
- Chong, E.I., Das, S., Eadon, G., Srinivasan, J.: An Efficient SQL-based RDF Querying Scheme. In: VLDB. (2005) 1216–1227
- Wilkinson, K.: Jena Property Table Implementation. In: International Workshop on Scalable Semantic Web Knowledge Base. (2006) 35–46
- Abadi, D.J., Marcus, A., Madden, S., Hollenbach, K.J.: Scalable Semantic Web Data Management Using Vertical Partitioning. In: VLDB. (2007) 411–422
- Abadi, D.J., Marcus, A., Madden, S., Hollenbach, K.J.: Using the Barton libraries dataset as an RDF benchmark. Technical report, MIT-CSAIL-TR-2007-036, MIT.
- Schmidt, M., Hornung, T., Lausen, G., Pinkel, C.: SP²Bench: A SPARQL Performance Benchmark. Technical report, arXiv:0806.4627v1 cs.DB. (2008)
- 14. Ley, M.: DBLP Database. http://www.informatik.uni-trier.de/~ley/db/.
- 15. openRDF.org: Home of Sesame. http://www.openrdf.org/documentation.jsp.
- Sidirourgos, L., Goncalves, R., Kersten, M., Nes, N., Manegold, S.: Column-store Support for RDF Data Management: not all swans are white. In: VLDB. (2008)
- 17. Bizer, C., Schultz, A.: The Berlin SPARQL Benchmark. http://www4.wiwiss.fu-berlin.de/bizer/BerlinSPARQLBenchmark/.
- Stonebraker, M, et al.: C-store: a Column-oriented DBMS. In: VLDB. (2005) 553–564
- 19. CWI Amsterdam: MonetDB. http://monetdb.cwi.nl/.
- Chebotko, A., Lu, S., Yamil, H.M., Fotouhi, F.: Semantics Preserving SPARQLto-SQL Query Translation for Optional Graph Patterns. Technical report, TR-DB-052006-CLJF. (2006)
- 21. Cyganiac, R.: A Relational Algebra for SPARQL. Technical report, HP Bristol.
- Harris, S.: SPARQL Query Processing with Conventional Relational Database Systems. In: SSWS. (2005)
- 23. SourceForge: Jena2. http://jena.sourceforge.net/DB/index.html.
- 24. Harris, S., Gibbins, N.: 3store: Efficient Bulk RDF Storage. In: PSSS. (2003)

A SP²Bench SPARQL Benchmark Queries

SELECT ?yr WHERE { ?journal rdf:type bench:Journal. ?journal dc:title "Journal 1 (1940)"^^xsd:string. ?journal dcterms:issued ?yr }	Q1	SELECT DISTINCT ?title WHERE { ?class rdfs:subClassOf foaf:Document. ?doc rdf:type ?class. ?doc dc:title ?title.	Q7
<pre>SELECT ?inproc ?author ?booktitle ?title ?proc ?ee ?page ?url ?yr ?abstract WHERE { ?inproc rdf:type bench:Inproceedings. ?inproc dc:creator ?author. ?inproc bench:booktitle ?booktitle. ?inproc dc:title ?title. ?inproc dc:title ?title. ?inproc rdfs:see&lso ?ee. ?inproc rdfs:see@lso ?page. ?inproc foof:homepage ?url. ?inproc dcterms:issued ?yr OPTIONAL { ?inproc bench:abstract ?abstract } } ORDER BY ?yr</pre>	Q2	<pre>?bag2 7member2 ?doc. ?doc2 dterms:roferences ?bag2 OPTIONAL { ?class3 rdfs:subClassOf foaf:Document. ?doc3 rdf:type ?class3. ?bag3 7member3 ?doc OPTIONAL { ?class4 rdfs:subClassOf foaf:Document. ?doc4 rdf:type ?class4. ?doc4 dtf:rype ?class4. ?bag4 7member4 ?doc3 } FILTER (!bound(?doc4)) } FILTER (!bound(?doc3)) }</pre>	
 (a) SELECT ?article WHERE { ?article rdf:type bench:Article. ?article ?property ?value FILTER (?property=swrc:pages) } (b) Q3a, but "swrc:month" instead of "swrc:pages" (c) Q3a, but "swrc:isbn" instead of "swrc:pages" 	Q3	SELECT DISTINCT ?name WHERE { ?erdoes rdf:type foaf:Person. ?erdoes foaf:name "Paul Erdoes"^^xsd:string. { ?doc dc:creator ?erdoes. ?doc dc:creator ?euthor. ?doc2 dc:creator ?author. ?doc2 dc:creator ?author2.	Q8
<pre>SELECT DISTINGT ?name1 ?name2 WHERE { ?article1 rdf;type bench:Article. ?article2 rdf;type bench:Article. ?article1 dc:creator ?author1. ?article2 dc:creator ?author2. ?article2 dc:reator ?author2. ?article1 surc:journal ?journal. ?article2 surc:journal ?journal FILTER (?name1</pre>	Q4	<pre>?author2 foaf:name ?name ?ILTER (?author!=?erdoes && ?doc2!=?doc && ?author2!=?erdoes && ?author2!=?author) } UNION { ?doc dc:creator ?ardoes. ?doc dc:creator ?author. ?author foaf:name ?name FILTER (?author!=?erdoes) } }</pre>	
<pre>(a) SELECT DISTINCT ?person ?name WHERE { ?article dricreator ?person. ?inproc rdf:type bench:Article. ?inproc dricreator ?person. ?person foaf:name ?name. ?person foaf:name ?name2 FILTER(?name=?name2) } </pre>	Q5	SELECT DISTINCT ?predicate WHERE { { ?person rdf:type foaf:Person. ?subject ?predicate ?person } UNION { ?person rdf:type foaf:Person. ?person ?predicate ?object } }	Q9
<pre>(b) SELECT DISTINCT ?person ?name WHERE { ?article rdf:type bench:Article. ?article dc:creator ?person. ?inproc rdf:type bench:Inproceedings. ?inproc dc:creator ?person. ?person foaf:name ?name }</pre>		SELECT ?subj ?pred WHERE { ?subj ?pred person:Paul_Erdoes }	Q10
SELECT { SELECT { ?class rdfs:subClassOf foaf:Document. ?doc rdf:type ?class. ?doc dcterms:issued ?yr. ?doc dc:creator ?author. ?author foaf:name OPTIONAL { ?class2 rdfs:subClassOf foaf:Document. ?doc2 rdf:type ?class2. ?doc2 dcterms:issued ?yr2. ?doc2 dcterms:issued ?yr2. ?doc2 dc:creator ?author2 && ?yr2 yr)<br } FILTER (?author=?author2 && ?yr2 yr)<br }	Q6	SELECT ?ee WHERE { ?publication rdfs:seeAlso ?ee } ORDER BY ?ee LIMIT 10 OFFSET 50	Q11